

1. Refer to floor plans for overall building dimensions.

2. Refer to sections for overall building height.

3. The exterior elevations, including door and window sizes and locations, the interior partition locations, the number, size, and locations of residential units, outdoor space, stairs, balcony and elevators are preliminary and shown for illustrative purposes only. The parking space layout is shown for illustrative purposes only. The final layouts may vary. 4. Retail storefronts, signage, and retail mezzanines are for illustrative purposes only and are subject to tenant modification. Applicant requests the flexibility to vary the final selection of the exterior materials within the color ranges and

BOUNDARY COMPANIES + J B G

4445 WILLARD AVENUE, SUITE 400 BETHESDA MD 20815


material types (maintaining the same general level of quality) proposed, based on availability at the time of construction and further project design.

ECKINGTON PLACE STREET ELEVATION

PRE-HEARING SUBMISSION A3.01 04/22/2016

ECKINGTON YARDS EAST + WEST 1611-1625 ECKINGTON PLACE + 1500 HARRY THOMAS WAY, NE WASHINGTON DC 20002 ZONING COMMISSION

ERIC COLBERT & ASSOCIATES, P.C. 717 5TH STREET. NW WASHINGTON, DC 20001

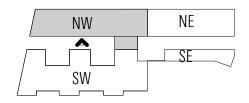


1. Refer to floor plans for overall building dimensions.

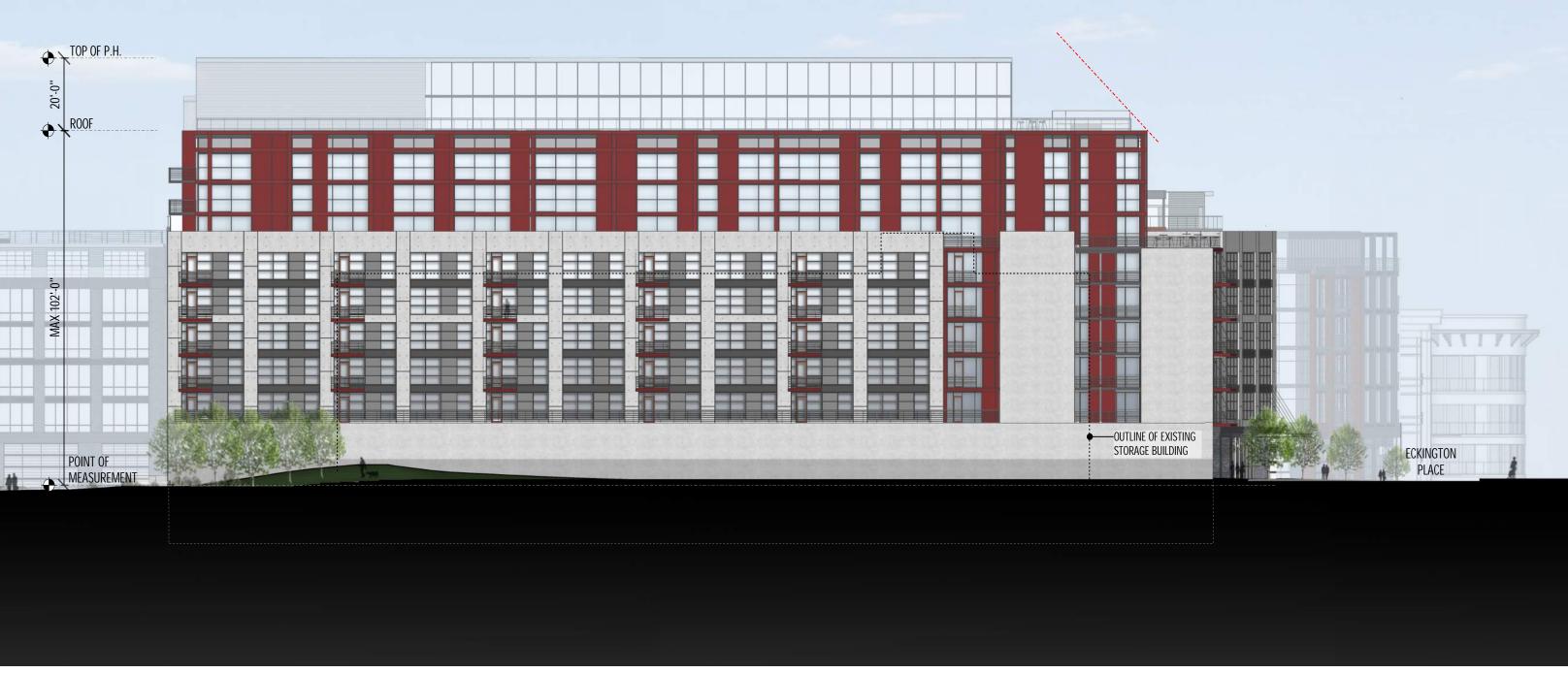
2. Refer to sections for overall building height.

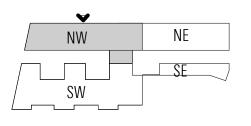
3. The exterior elevations, including door and window sizes and locations, the interior partition locations, the number, size, and locations of residential units, outdoor space, stairs, balcony and elevators are preliminary and shown for illustrative purposes only. The parking space layout is shown for illustrative purposes only. The final layouts may vary.

4. Retail storefronts, signage, and retail mezzanines are for illustrative purposes only and are subject to tenant modification. Applicant requests the flexibility to vary the final selection of the exterior materials within the color ranges and material types (maintaining the same general level of quality) proposed, based on availability at the time of construction and further project design.



NW | SOUTH ELEVATION PRE-HEARING SUBMISSION | A3.02





NORTH ELEVATION

PRE-HEARING SUBMISSION

NW

A3.03

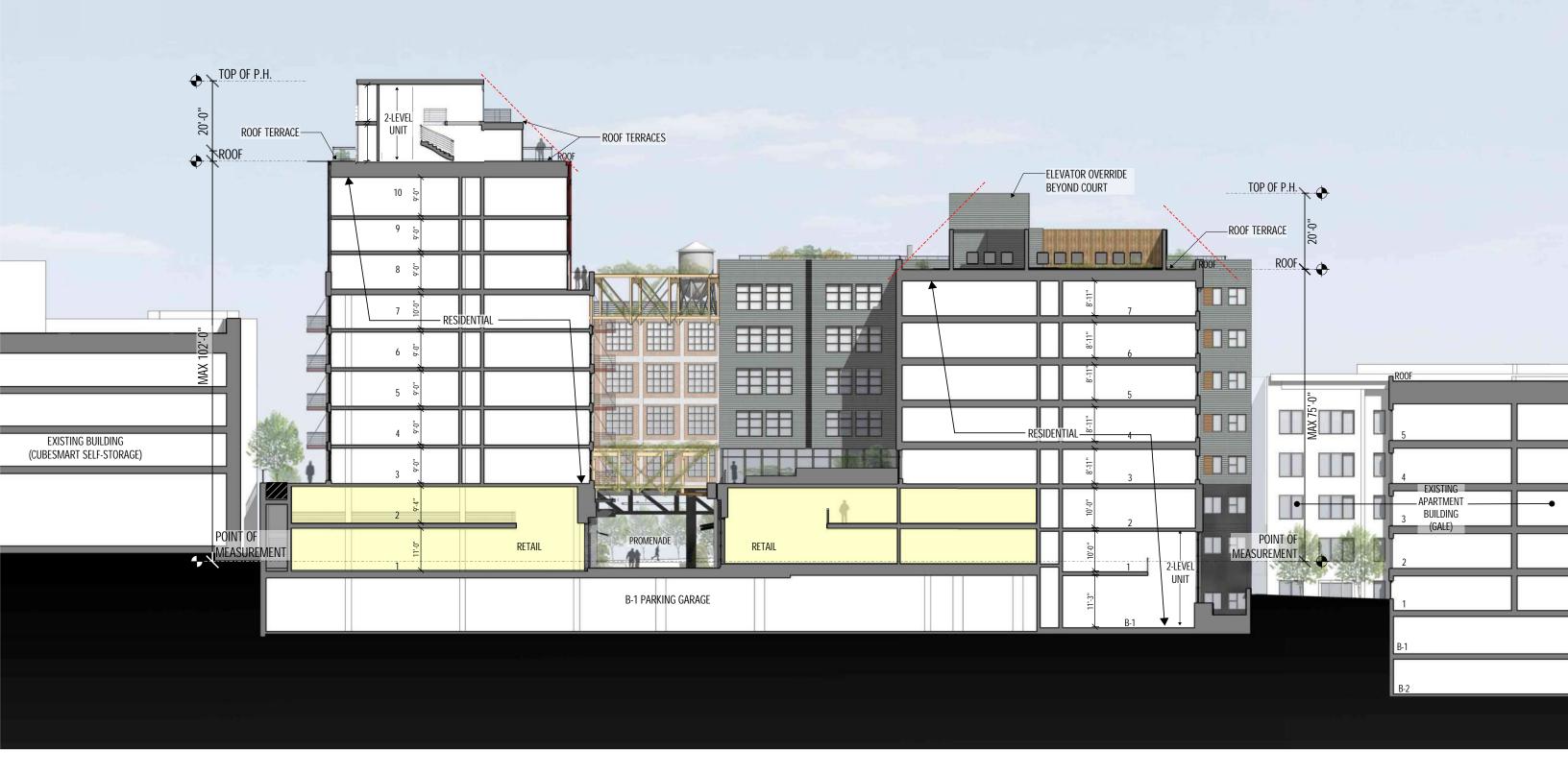
04/22/2016

Notes:

- 1. Refer to floor plans for overall building dimensions.
- 2. Refer to sections for overall building height.
- 3. The exterior elevations, including door and window sizes and locations, the interior partition locations, the number, size, and locations of residential units, outdoor space, stairs, balcony and elevators are preliminary and shown for illustrative purposes only. The parking space layout is shown for illustrative purposes only. The final layouts may vary.
- 4. Retail storefronts, signage, and retail mezzanines are for illustrative purposes only and are subject to tenant modification. Applicant requests the flexibility to vary the final selection of the exterior materials within the color ranges and material types (maintaining the same general level of quality) proposed, based on availability at the time of construction and further project design.



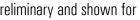


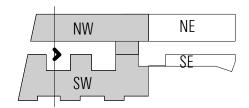


- 1. Refer to floor plans for overall building dimensions.
- 2. Refer to sections for overall building height.

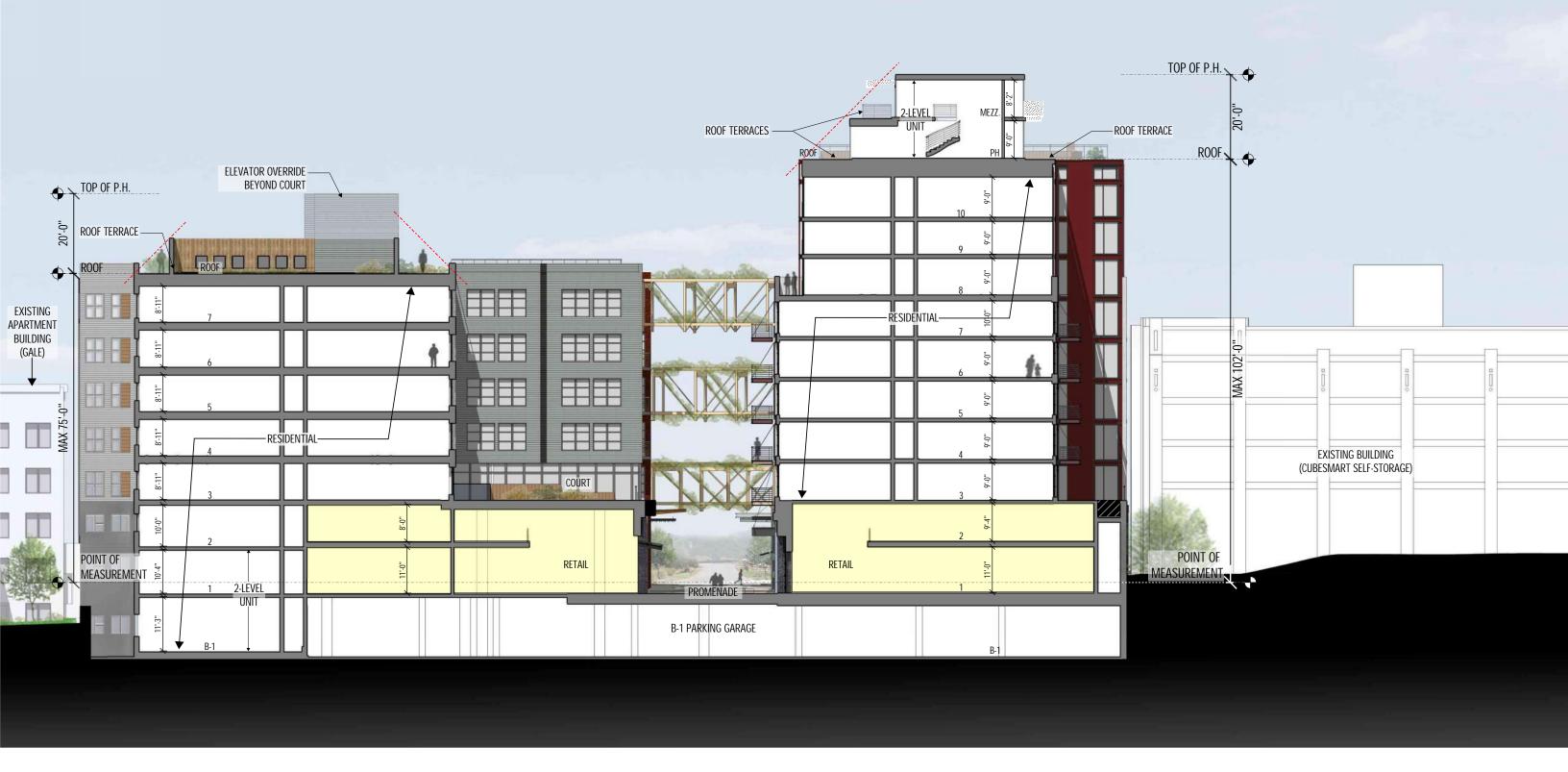
3. The exterior elevations, including door and window sizes and locations, the interior partition locations, the number, size, and locations of residential units, outdoor space, stairs, balcony and elevators are preliminary and shown for illustrative purposes only. The parking space layout is shown for illustrative purposes only. The final layouts may vary.

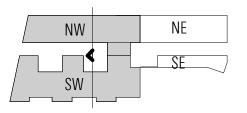
4. Retail storefronts, signage, and retail mezzanines are for illustrative purposes only and are subject to tenant modification. Applicant requests the flexibility to vary the final selection of the exterior materials within the color ranges and material types (maintaining the same general level of quality) proposed, based on availability at the time of construction and further project design.





NW + SW | SECTION FACING EAST PRE-HEARING SUBMISSION | A3.08 04/22/2016





1. Refer to floor plans for overall building dimensions.

2. Refer to sections for overall building height.

The exterior elevations, including door and window sizes and locations, the interior partition locations, the number, size, and locations of residential units, outdoor space, stairs, balcony and elevators are preliminary and shown for illustrative purposes only. The final layouts may vary.
Retail storefronts, signage, and retail mezzanines are for illustrative purposes only and are subject to tenant modification. Applicant requests the flexibility to vary the final selection of the exterior materials within the color ranges and

BOUNDARY COMPANIES + J B G

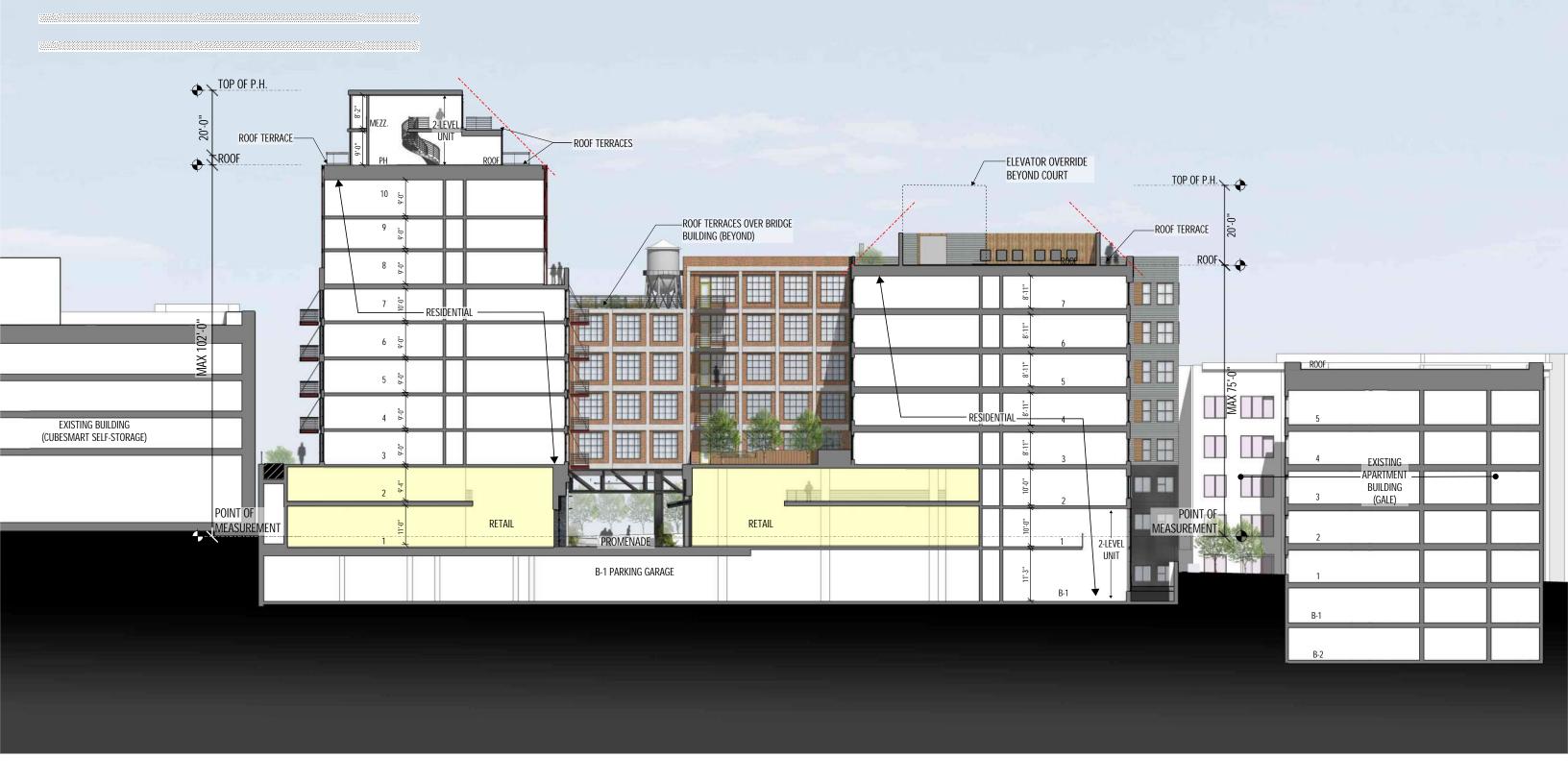
4445 WILLARD AVENUE, SUITE 400 BETHESDA MD 20815

4. Retail storefronts, signage, and retail mezzanines are for illustrative purposes only and are subject to tenant modification. Applicant requests the flexibility to vary material types (maintaining the same general level of quality) proposed, based on availability at the time of construction and further project design.

NW + SW | SECTION FACING WEST

A3.09 | PRE-HEARING SUBMISSION

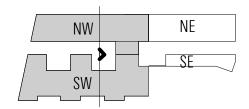
ECKINGTON YARDS EAST + WEST 1611-1625 ECKINGTON PLACE + 1500 HARRY THOMAS WAY, NE WASHINGTON DC 20002



- 1. Refer to floor plans for overall building dimensions.
- 2. Refer to sections for overall building height.

3. The exterior elevations, including door and window sizes and locations, the interior partition locations, the number, size, and locations of residential units, outdoor space, stairs, balcony and elevators are preliminary and shown for illustrative purposes only. The parking space layout is shown for illustrative purposes only. The final layouts may vary.

4. Retail storefronts, signage, and retail mezzanines are for illustrative purposes only and are subject to tenant modification. Applicant requests the flexibility to vary the final selection of the exterior materials within the color ranges and material types (maintaining the same general level of quality) proposed, based on availability at the time of construction and further project design.



NW + SW | SECTION FACING EAST PRE-HEARING SUBMISSION | A3.10

04/22/2016



1. Refer to floor plans for overall building dimensions.

NE NW SE SW

2. Refer to sections for overall building height. 3. The exterior elevations, including door and window sizes and locations, the interior partition locations, the number, size, and locations of residential units, outdoor space, stairs, balcony and elevators are preliminary and shown for illustrative purposes only. The parking space layout is shown for illustrative purposes only. The final layouts may vary. 4. Retail storefronts, signage, and retail mezzanines are for illustrative purposes only and are subject to tenant modification. Applicant requests the flexibility to vary the final selection of the exterior materials within the color ranges and

BOUNDARY COMPANIES + J B G

4445 WILLARD AVENUE, SUITE 400 BETHESDA MD 20815

material types (maintaining the same general level of quality) proposed, based on availability at the time of construction and further project design.

HARRY THOMAS WAY STREET ELEVATION

PRE-HEARING SUBMISSION A3.11 | 04/22/2016

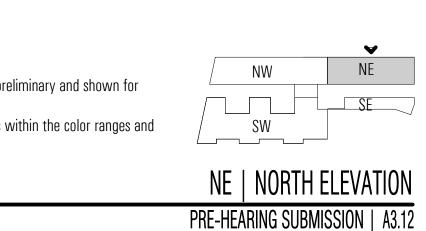
ECKINGTON YARDS EAST + WEST 1611-1625 ECKINGTON PLACE + 1500 HARRY THOMAS WAY, NE WASHINGTON DC 20002



- 1. Refer to floor plans for overall building dimensions.
- 2. Refer to sections for overall building height.

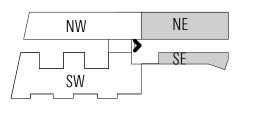
3. The exterior elevations, including door and window sizes and locations, the interior partition locations, the number, size, and locations of residential units, outdoor space, stairs, balcony and elevators are preliminary and shown for illustrative purposes only. The parking space layout is shown for illustrative purposes only. The final layouts may vary.

4. Retail storefronts, signage, and retail mezzanines are for illustrative purposes only and are subject to tenant modification. Applicant requests the flexibility to vary the final selection of the exterior materials within the color ranges and material types (maintaining the same general level of quality) proposed, based on availability at the time of construction and further project design.



04/22/2016





NE + SE | WEST ELEVATION

A3.13 | PRE-HEARING SUBMISSION

Notes:

- 1. Refer to floor plans for overall building dimensions.
- 2. Refer to sections for overall building height.
- 3. The exterior elevations, including door and window sizes and locations, the interior partition locations, the number, size, and locations of residential units, outdoor space, stairs, balcony and elevators are preliminary and shown for illustrative purposes only. The parking space layout is shown for illustrative purposes only. The final layouts may vary.

4. Retail storefronts, signage, and retail mezzanines are for illustrative purposes only and are subject to tenant modification. Applicant requests the flexibility to vary the final selection of the exterior materials within the color ranges and material types (maintaining the same general level of quality) proposed, based on availability at the time of construction and further project design.

BOUNDARY COMPANIES + J B G

4445 WILLARD AVENUE, SUITE 400 BETHESDA MD 20815

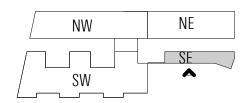




- 1. Refer to floor plans for overall building dimensions.
- 2. Refer to sections for overall building height.

3. The exterior elevations, including door and window sizes and locations, the interior partition locations, the number, size, and locations of residential units, outdoor space, stairs, balcony and elevators are preliminary and shown for illustrative purposes only. The parking space layout is shown for illustrative purposes only. The final layouts may vary.

4. Retail storefronts, signage, and retail mezzanines are for illustrative purposes only and are subject to tenant modification. Applicant requests the flexibility to vary the final selection of the exterior materials within the color ranges and material types (maintaining the same general level of quality) proposed, based on availability at the time of construction and further project design.



SE | SOUTH ELEVATION PRE-HEARING SUBMISSION | A3.14

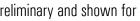


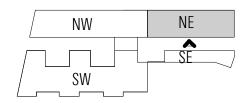
1. Refer to floor plans for overall building dimensions.

2. Refer to sections for overall building height.

3. The exterior elevations, including door and window sizes and locations, the interior partition locations, the number, size, and locations of residential units, outdoor space, stairs, balcony and elevators are preliminary and shown for illustrative purposes only. The parking space layout is shown for illustrative purposes only. The final layouts may vary.

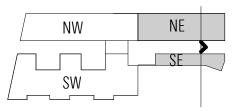
4. Retail storefronts, signage, and retail mezzanines are for illustrative purposes only and are subject to tenant modification. Applicant requests the flexibility to vary the final selection of the exterior materials within the color ranges and material types (maintaining the same general level of quality) proposed, based on availability at the time of construction and further project design.





NE | SOUTH ELEVATION (PROMENADE) PRE-HEARING SUBMISSION | A3.16 04/22/2016





1. Refer to floor plans for overall building dimensions.

2. Refer to sections for overall building height.

3. The exterior elevations, including door and window sizes and locations, the interior partition locations, the number, size, and locations of residential units, outdoor space, stairs, balcony and elevators are preliminary and shown for illustrative purposes only. The parking space layout is shown for illustrative purposes only. The final layouts may vary. 4. Retail storefronts, signage, and retail mezzanines are for illustrative purposes only and are subject to tenant modification. Applicant requests the flexibility to vary the final selection of the exterior materials within the color ranges and

BOUNDARY COMPANIES + J B G

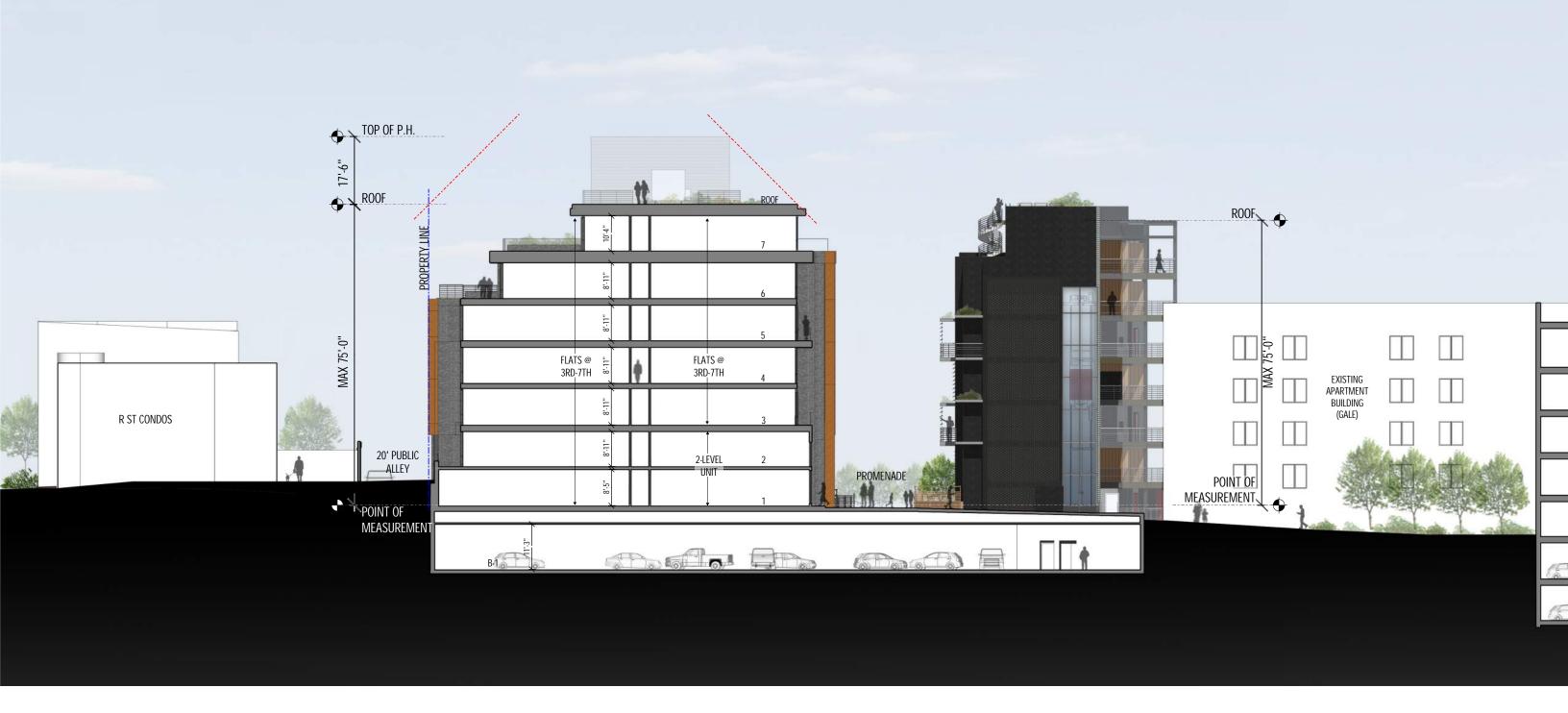
4445 WILLARD AVENUE, SUITE 400 BETHESDA MD 20815

material types (maintaining the same general level of quality) proposed, based on availability at the time of construction and further project design.

NE + SE | SECTION FACING EAST A3.17 | F

PRE-HEARING SUBMISSION


ECKINGTON YARDS EAST + WEST 1611-1625 ECKINGTON PLACE+1500 HARRY THOMAS WAY, NE WASHINGTON DC 20002

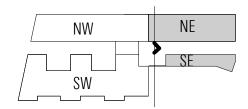


- 1. Refer to floor plans for overall building dimensions.
- 2. Refer to sections for overall building height.

3. The exterior elevations, including door and window sizes and locations, the interior partition locations, the number, size, and locations of residential units, outdoor space, stairs, balcony and elevators are preliminary and shown for illustrative purposes only. The parking space layout is shown for illustrative purposes only. The final layouts may vary.

4. Retail storefronts, signage, and retail mezzanines are for illustrative purposes only and are subject to tenant modification. Applicant requests the flexibility to vary the final selection of the exterior materials within the color ranges and material types (maintaining the same general level of quality) proposed, based on availability at the time of construction and further project design.





NE + SE | SECTION FACING EAST PRE-HEARING SUBMISSION | A3.18 04/22/2016